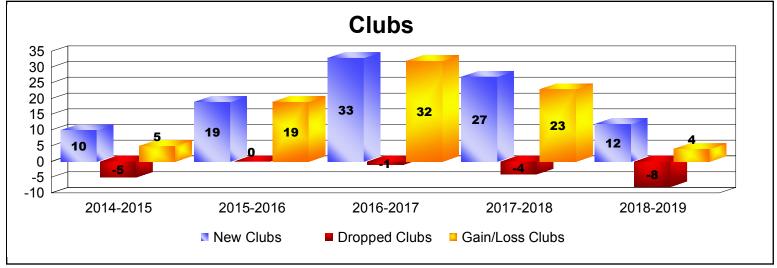
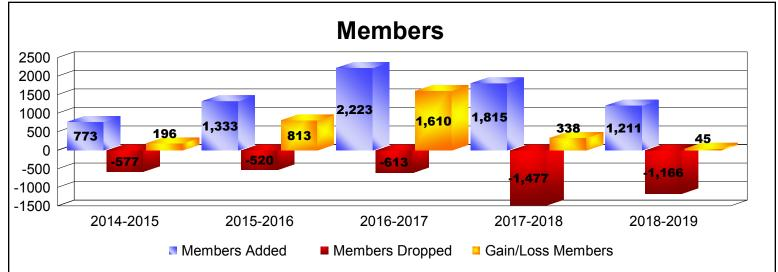
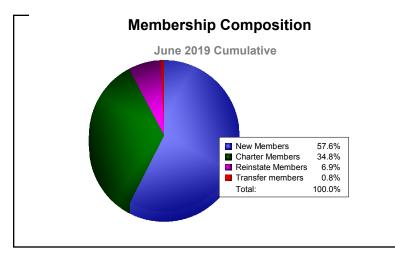
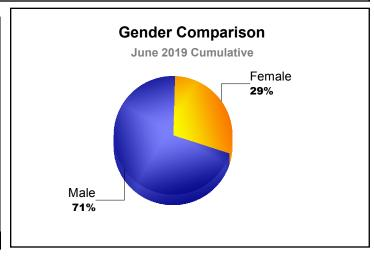
District 325A2 As of June 2019 Cumulative

Year	New Clubs	Dropped Clubs	Gain/ Loss Clubs	New Members	Charter Members	Reinstate Members	Transfer Members	Total Member Added	Total Members Dropped	Gain/ Loss Members
2014-2015	10	-5	5	437	279	53	4	773	-577	196
2015-2016	19	0	19	712	513	105	3	1333	-520	813
2016-2017	33	-1	32	1220	899	100	4	2223	-613	1610
2017-2018	27	-4	23	1039	691	62	23	1815	-1477	338
2018-2019	12	-8	4	697	421	83	10	1211	-1166	45
Average	20	-4	17	821	561	81	9	1471	-871	600









MBR0065 Page 1 of 1 10/3/2019 3:10:01PM